

Accelerated suspension development and improved NVH performance

Introducing the ANVH 250[™]



The ANVH 250 is a sophisticated axle-level test machine that accurately measures noise, vibration, and harshness (NVH) transmission through a suspension system into a vehicle body.

It uniquely provides chassis engineers with a rich source of data without the need for a prototype vehicle. The ANVH 250 enables you to:

- / Assess and significantly improve the correlation between simulation models and the characteristics of physical suspension systems
- / Identify inherent design issues so they can be cost-effectively resolved early in the development programme
- / Tune prototype system design in the laboratory to meet both component and system-wide performance parameters



↑

Closed loop control 0-250Hz

Up to 10kN pneumatic pre-load per actuator



4kHz data capture rate



High bandwidth and accuracy piezoelectric load measurement





Sensor options including lasers and accelerometers



All electric design



Up to 10kN peak force per actuator

Test inputs in X, Y and Z axes





High natural frequency frame in excess of 250Hz



Accommodates a wide range of subassembly types and sizes



Comprehensive range of customisable test input profiles

Configuration

Option	Description
Base system	Frame, primary electrical cabinet, control and data software suite, one pair of vertical 10kN actuators and one pair of stingers
Base sensor kit (Option 1A)	Four pairs of hardpoint force transducers with charge amplifiers
Advanced sensor kit (Option 1B)	A user-selectable package of accelerometer and laser displacement sensors
Horizontal actuators (Option 2A)	One pair of 10kN horizontal actuators with X and Y motor mounts, one pair of stingers and horizontal control module
Additional horizontal actuators (Option 2B)	One pair of 10kN horizontal actuators with a pair of stingers. Pre-requisite: Option 2A
Multi-axis control (Option 2C)*	Includes secondary electrical cabinets and the multi-axis control module. Pre-requisites: Options 2A and 2B
Impact testing (Option 3)*	One pair of high force and displacement vertical actuators and the impact test control module
Vertical K&C (Option 4A)	One pair of dynamic arm spindle centre position measurement systems and the vertical K&C control module
Horizontal K&C (Option 4B)*	The horizontal axle K&C control module. Pre-requisites: Options 2A and 4A

*Under development

Room and Service Requirements

Minimum recommended room size including control room 6.5m x 7m x 4m high

System weight

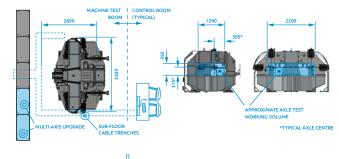
Floor requirements 0.15 Mpa

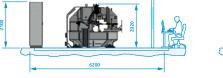
Electrical power supply base system 415 V, 50/60 Hz 3 phase, 200A


Electrical power supply base system & multi axis control (Option 2C) 415 V, 50/60 Hz 3 phase, 360 A

Compressed air supply 100 psi (7 bar), dry, oil-free, air 240 litres/min (ANR)

Axle loading requirements Overhead gantry crane or forklift access







About AB Dynamics

AB Dynamics is a leading global provider of automotive test and verification solutions that facilitate the development of vehicles that are safer, more efficient and sustainable. As part of the AB Dynamics Group of companies we enable customers to develop and test in virtual environments, validate on the track and then evaluate vehicles on public roads.

For more information: ANVH250.com info@abdynamics.com

SP26-03

© 2022 AB Dynamics. All Rights Reserved. AB Dynamics® and ANVH 250[™] are trademarks and the property of AB Dynamics plc or its subsidiaries in the United Kingdom and elsewhere. Systems, components, methodologies and software supplied may be the subject of patent and design rights. Whilst this information is provided in good faith, no warranty or representation is given concerning such information, which must not be taken as establishing any contractual or other commitment binding upon AB Dynamics plc or any of its subsidiaries.

